Housing Practitioners' Conference



Results from Housing Agency's Attitudinal Survey

Roslyn Molloy

05/07/2019

www.housingagency.ie promoting sustainable communities

National Study of Irish Housing Experiences, Attitudes and Aspirations in Ireland



National Study of Irish Housing Experiences, Attitudes and Aspirations in Ireland



National Study of Irish Housing Experiences, Attitudes and Aspirations in Ireland



housing

National Study of Irish Housing Experiences, Attitudes and Aspirations in Ireland

DRIVERS OF RESIDENTIAL SATISFACTION AND ASPIRATIONS IN IRELAND

housing





HOUSING EXPERIENCES OF RENTERS AND OWNERS IN IRELAND



What I will be talking about



- Housing Satisfaction
- Neighbourhood Satisfaction
- Affordability
- Moving Home

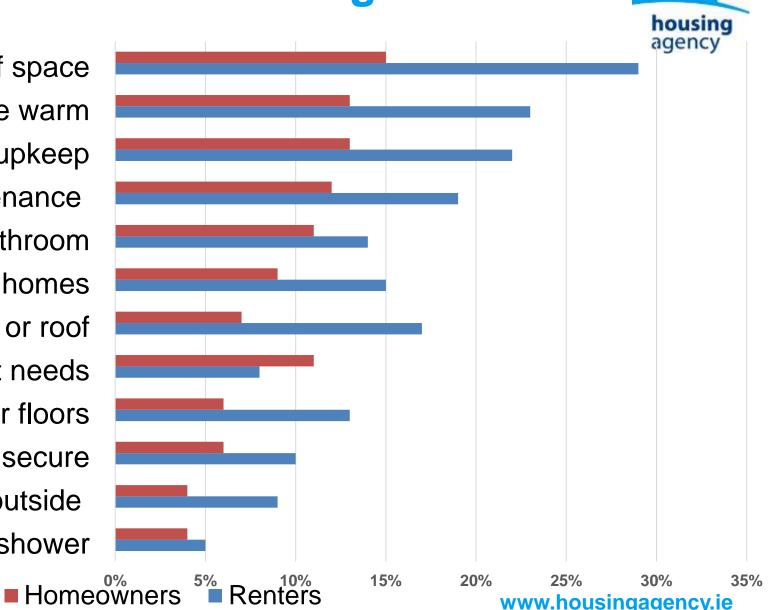
Housing Satisfaction



- Housing satisfaction is high 49% "very satisfied" (43% satisfied)
 - 57% of owners vs 30% of renters "very satisfied"
- High proportion no housing related problems
- Some differences between owners and renters in the issues they have with their home

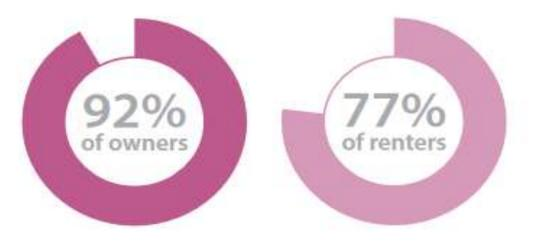
Housing Issues – Somewhat of/a Big Problem

Shortage of space Difficulties keeping home warm Difficulties with cost of upkeep Difficulties with carrying out maintenance Lack of downstairs toilet/bathroom Noise from neighbouring homes Damp or leaks in walls or roof Home too big for current needs Rot in windows, doors or floors Home not feeling safe or secure Lack of place to sit outside Lack of a bath or shower



Neighbourhood Satisfaction Statements





I would like to stay here long-term



I would recommend this neighbourhood to friends looking for a place to live

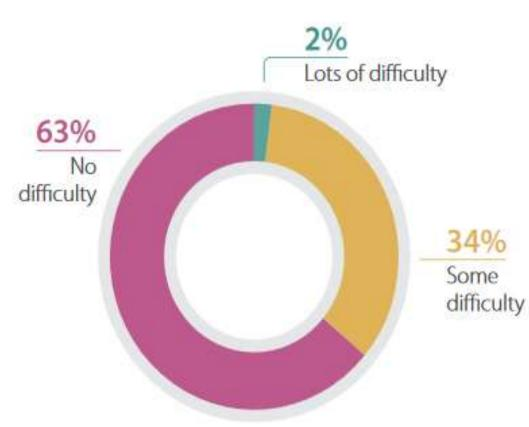


	Changing for	How is the neighbourhood changing?	
	the better		12%
Renters	35%	For the worse	For the worse
Owners	47%		
Dublin	57%	45% For the better	43% Not changing
Regional cities	26%		
Jrban towns	37%		
Rural	41%		

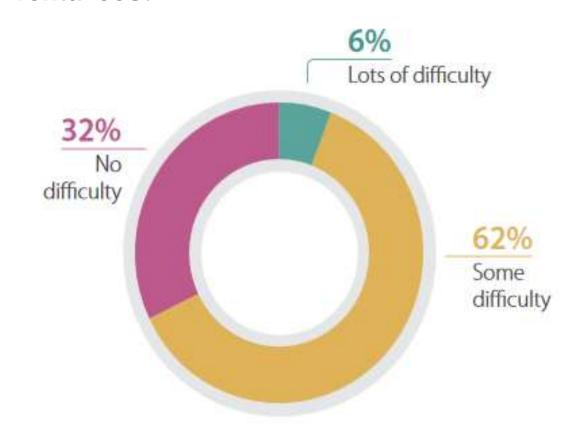
Mortgage / rental affordability



Level of difficulty in meeting monthly mortgage repayment



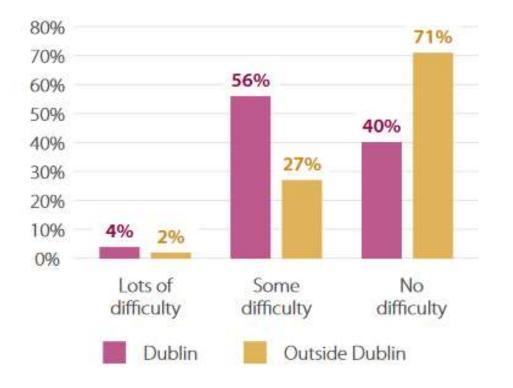
Level of difficulty in meeting monthly rental cost



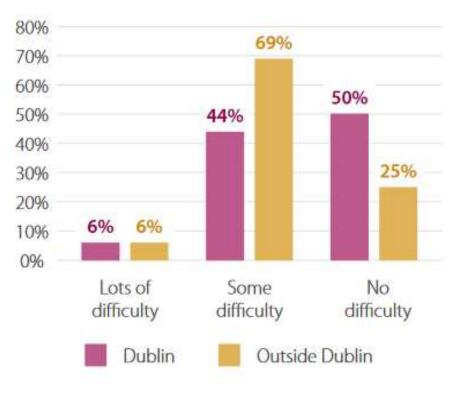
Mortgage / rental affordability-by region



Level of difficulty in meeting monthly mortgage repayments by region



Level of difficulty in meeting monthly rental cost by region



Moving House

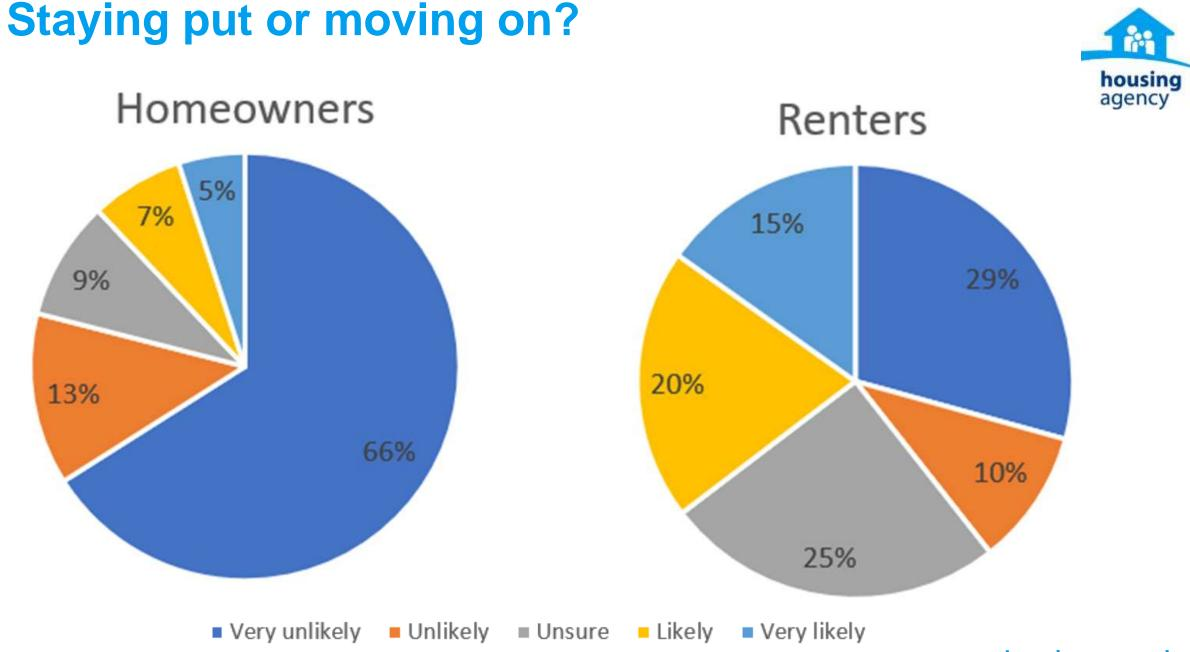


Homeowners

- 70% of homeowners are living in the first home they purchased
- 32% of homeowners have lived in their homes for 25 years or more
- 16% of homeowners have moved within the last 5 years

Renters

- Between 6% and 9% of renters are living in their home for more than 25 years
- 50% of all renters had moved in the last 5 years
- 47% of private renters had moved in the last two years compared to 15% of LA or AHB renters



Conclusions



- Housing Satisfaction
- Neighbourhood Satisfaction
- Affordability
- Moving House